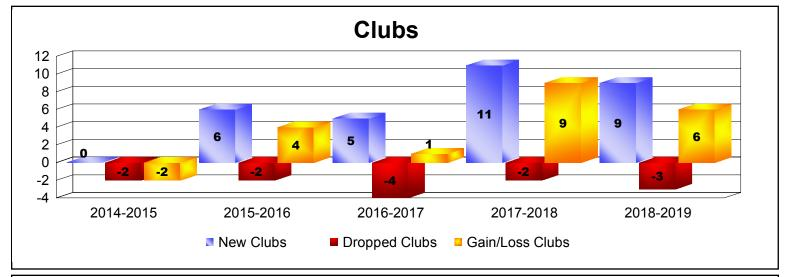
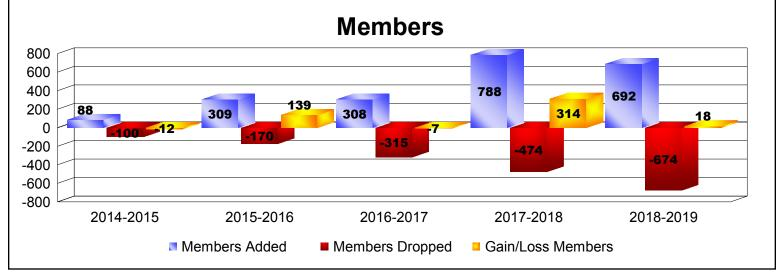
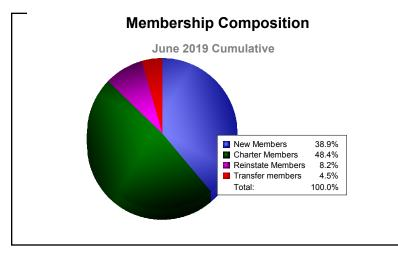
District 352

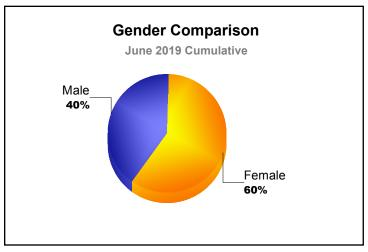
As of June 2019 Cumulative

Year	New Clubs	Dropped Clubs	Gain/ Loss Clubs	New Members	Charter Members	Reinstate Members	Transfer Members	Total Member Added	Total Members Dropped	Gain/ Loss Members
2014-2015	0	-2	-2	86	0	1	1	88	-100	-12
2015-2016	6	-2	4	143	155	3	8	309	-170	139
2016-2017	5	-4	1	160	132	13	3	308	-315	-7
2017-2018	11	-2	9	335	396	20	37	788	-474	314
2018-2019	9	-3	6	269	335	57	31	692	-674	18
Average	6	-3	4	199	204	19	16	437	-347	90









MBR0065 Page 1 of 1 10/3/2019 3:09:13PM